PARENT INFORMATION SERIES

MARYLAND'S **BIRTH TO KINDERGARTEN Early Intervention** in Early Intervention Understanding the IFSP **When Your Child Turns 3** Preschool Guide **Early Childhood** Transitions: Birth to K

A Family Guide To **Understanding The** Individualized Family **Service Plan (IFSP)**

Maryland Infants and Toddlers Program



MARYLAND STATE DEPARTMENT OF EDUCATION

Division of Early Intervention and Special Education Services Maryland Infants and Toddlers Program/Preschool Special Education Services

Maryland's Early Childhood System of Services For Young Children Intervention With Disabilities & Education and Their Families



About This Guide

A Family Guide To The Individualized Family Service Plan (IFSP) is part of Maryland's Birth to Kindergarten **Parent Information** Series, a collection of publications designed to support families in the statewide early intervention and education system of services in Maryland. It will help guide families through the IFSP process and written document.

With this guide, we wish to welcome you into a community dedicated to the enrichment of child development, and to guide you through a process created by parents and professionals to enhance the potential of your child and support your family.

To receive copies of this guide, or others in the series, contact your Local Infants and Toddlers Program. Refer to the back page of this guide for contact information.

The Individualized Family Service Plan

The first booklet in Maryland's Birth to Kindergarten Parent Information Series, *A Family Guide to Early Intervention Services in Maryland*, was designed to help you understand the Maryland Infants and Toddlers Program. Now that your child's initial evaluation is complete and your child has been found eligible for early intervention services, it is time to develop the Individualized Family Service Plan (IFSP) for your child and family.

The overarching outcome for all children is that they have positive social emotional skills and relationships, learn and engage in activities, and use appropriate behavior to get their wants and needs met, so that they are full and active participants in their homes, schools and communities. Early intervention services also support families to: understand their child's strengths, abilities, and special needs; know their rights and advocate effectively for their child; and help their child develop and learn. The IFSP process identifies individual outcomes specific to your child and family and guides early intervention services to support reaching your outcomes.

It takes a team. You know your child best and your local Infants and Toddlers Program team will learn from you how your child interacts, plays and learns, and participates in daily activities such as feeding and dressing, as well as what your priorities and expectations are for your child's development. Your early intervention service providers will also share information with you about child development and specific techniques to support development. Together, you will identify strategies to use within your daily activities to enhance your child's participation. You are your child's first and best teacher. You play a critical role in developing the IFSP. Your commitment, dreams, and desires for your child will help guide the development and implementation of the IFSP, as well as any IFSP reviews and updates.

The Individualized Family Service









- ▶ **Individualized** to meet the unique needs of your child and family
- ▶ **Family** as a partner and at the center of the early intervention process
- ▶ **Services** to enhance your child's development and support your family's needs
- ▶ **Plan** of action or the services & supports to be provided to your child and family

Maryland is required by federal and State legislation to ensure that the early intervention process is family-focused. Early Intervention services are covered by the Individuals with Disabilities Act (IDEA)-Part C, and the Code of Maryland Regulations (COMAR).

The IFSP Process

The IFSP process begins when your child is referred to your local Infants and Toddlers Program due to a concern about his or her development. Your early intervention team has 45 days from the date of referral to complete your child's screening (if applicable based on local policies and procedures) and evaluation and assessment, and to develop an initial written IFSP. Most services contained in the IFSP document begin no later than 30 days after the IFSP has been signed by you. The completion of the IFSP or the start date for an IFSP service may be delayed by a family reason.

All partners learn to trust and respect each other's expertise in order to share information and make decisions. **Families and early intervention providers bring unique strengths to this collaborative partnership.** The first IFSP meeting will include you and your service coordinator, and may include staff that helped complete the developmental evaluation and the functional assessment of your child and family. Such staff may participate by telephone or by providing a written report. You may invite others to attend the meeting, including family members, friends, and child care providers that you feel should be involved. Together, you will develop an IFSP that supports you and your family.

The IFSP process is ongoing. You and your IFSP team will review the IFSP every **6** months after the initial completion date. You may request a review at any time to make sure the IFSP continues to meet the changing needs of your child and family. Development and review of the IFSP are collaborative processes that take place during IFSP team meetings. You and your service coordinator must be present for all IFSP meetings.

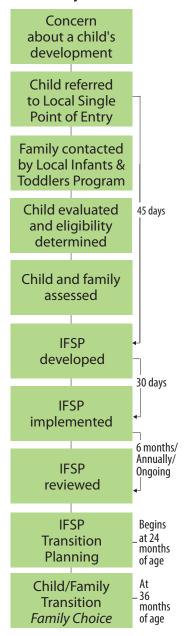
About Your Service Coordinator


Your service coordinator:

- Guides you in setting priorities for your child and family
- Coordinates services and supports
- Helps you find answers for your questions
- Offers information on helpful State and community resources
- Finds opportunities for you to connect with other families
- Is the best person to contact if you have any questions throughout the IFSP process

Transition planning begins when your child reaches age 2, as it is important to start planning early what will happen after your child reaches age 3. You will have the choice to continue services through an IFSP or begin services through an IEP if your child is found eligible for preschool special education.

The IFSP Process In Maryland





The Written Plan of Action for Services and Supports to Be Provided to Your Child and Family

The Individualized Family Service Plan (IFSP) is both an agreement and a legal document that puts in writing information about your child's development, your family's priorities, your child's strengths and needs, and the outcomes you and the IFSP team would like to have your child achieve. It is the plan of action – the *who, what, when, where, why, and how* for services and supports to be provided to your child and family. **This guide introduces families to the sections of the IFSP document.** Your service coordinator and service providers from your local Infants and Toddlers Program will explain the sections in greater detail as you develop the IFSP together.

indiv	idualize		
Referral Date: IFSP Meeti	ng Date:	Meeting Type: A Interin	m Jinisal Jamo Review J Other Review J Annu
	Child a	nd Family Inform	mation
Child Name (First/Middle/Last):		,	
Birth Date:	ID Numbe	er:	MA Number:
Address:			Home Phone:
Parent/Guardian/Surrogate Nam	29		
Address			Home Phone:
Address			Work Phone
E-mail:			Cell Phane:
Best Time to Contact	Best Met	hod of Contact: J Home	Phone J Work Phone J Cell Phone J E-mai
		SP Team Membe	×-
The following learn members continued for the following learn members continued for following the following learn members continued for following learn members for following learn member	buled to the dev	Parent(s)/Gu	vardian/Surrogate
		Parent(s)/Gu Evaluatos/As	vordian/Surrogate ssessor/Provider ssessor/Provider
Parent(s)/Guardian/Surrogate Service Coordinates		Parent(s)/Gu Evaluatos/As	ssesso/Provider ssesso/Provider
Parent(s)/Guardian/Surrogate Service Coordinator Interim/Alternate Service Coordinator (d.	думатын)	Parent(s)/Gu Evaluatos/As Evaluatos/As	ssessor/Provider ssessor/Provider ipant, Thle Agency
Parent(s)/Guardian/Surrogate Service Coordinator Interim/Alternate Service Coordinator (d. Lead Agency Representative (d. population) If you have questions about this USP or any of	Service (Parentis]/Gu Evaluator/As Evaluator/As Other Partic	ssessor/Provider ssessor/Provider ipant, Title Agency rmation
Parent(s)/Guardian/Surrogate Service Coordinator Interim/Alternate Service Coordinator (d. Lead Agency Representative (d. (popla 100k))	Service (Parentis]/Gu Evaluator/As Evaluator/As Other Partic	ssessor/Provider ssessor/Provider ipant, Title Agency rmation
Parent(s)/Guardian/Surrogate Service Coordinator Interim/Alternate Service Coordinator (d. Lead Agency Representative (d. population) If you have questions about this USP or any of	Service (Parentis]/Gu Evaluator/As Evaluator/As Other Partic	ssessor/Provider ssessor/Provider ipant, Title Agency rmation
Parent(s)/Guardian/Surrogate Service Coordinator Interim/Alternate Service Coordinator (d. Lead Agency Representative (# (# (# (# (# (# (# (# (# (# (# (# (#	Service (Parentis]/Gu Evaluator/As Evaluator/As Other Partic	ssessor/Provider ssessor/Provider ipant, Title Agency rmation
Parent(s)/Guardian/Surrogate Service Coordinator Interim/Alternate Service Coordinator (d. Lead Agency Representative (d. population) If you have questions about this USP or any of Service Coordinator Name: Agency.	Service (Parentis]/Gu Evaluator/As Evaluator/As Other Partic	ssessor/Provider ssessor/Provider ipant, Title Agency rmation
Parent(s)/Guardian/Surrogate Service Coordinator Interim/Alternate Service Coordinator (d. Lead Agency Representative (d. spokusolo) If you have questions about this IFSP or any of Bervice Coordinator Name: Agency. Address:	Service (the individuals work) E-mail;	Parentis]/Gu Evaluator/As Evaluator/As Other Partic	ssessor/Provider ssessor/Provider spant, Title Agency rmation start your service coordinator:
Parent(s)/Guardian/Surrogate Service Coordinator Interim/Alternate Service Coordinator (d. Lead Agency Representative (d. spokusolo) If you have questions about this IFSP or any of Bervice Coordinator Name: Agency. Address:	Service (the individuals work) E-mail;	Parentis//Gu Evaluator/As Evaluator/As Other Particl Coordinator Info lag with your child and family, can	ssessor/Provider ssessor/Provider spant, Title Agency rmation start your service coordinator:
Parent(s)/Guardian/Surrogate Service Coordinator Interim/Alternate Service Coordinator (d. Lead Agency Representative (d. systemble) If you have quedians about this ISP or any of Service Coordinator Name: Agency. Address: Work Phone:	Service (the individuals work) E-mail;	Parent(s)/Gu Evaluator/As Evaluator/As Other Particl Coordinator Info ling with your child and (amily, can	ssessor/Provider ssessor/Provider spant, Title Agency rmation tart your service coordinator.

IFSP Cover Page CHILD AND FAMILY INFORMATION

The written IFSP document begins with a cover page which includes information about your child and family, and contact information for your service coordinator and IFSP team participants. The IFSP cover page also lists projected meeting dates for your sixmonth and annual IFSP reviews, and a projected date range for your child's transition planning meeting.





IFSP PART I, Section A:

Information About My Child's Development

HEALTH INFORMATION

In order to provide services that will meet your child's needs, it is important that you share all relevant information, as well as any health concerns you may have about your child.

Hints To Help You Prepare:

- Talk to your child's doctor.
- Ask your service coordinator to help you gather your child's health information.
- Ask about your child's diagnosis and about words and phrases you don't understand.
- Write down your child's health and medical information.

Child Name:	ID Number:	IPSP Mee	ting Date:
	TION ABOUT MY CHILD'S I		
	General Health		
What was your child's gestational age at birth?	Weeks	Days	
What was your child's bitth weight?	Pounds	Cuinces OR	Spanns
Who is your primary care physician or other health	care professional?		Phone:
IMMUNIZATIONS			
Are your child's intriunizations up to date? Ensure family understands school requirements is community/school early childhood program.	70.70	Not Sure □ N/A time the child may be	ready to transition to.
LEAD SCREENING/TESTING	32000		
Has your child's lead level been tested? Are there any concerns about your child's lead lev	DYes DNo II YES,		
NUTRITION		2.124.2	
Are there any concerns about your child's eating // YES please explain	general nutrilion or growth?	OYES ONO	
GENERAL HEALTH CONCERNS			
Consider your child's current health status, is other mental or physical information) that the loan moluding specific diagnoses.			

IFSP PART I, Section B:

Information About My Child's Development **EVALUATION FOR ELIGIBILITY**

A developmental evaluation to determine eligibility for the Infants and Toddlers Program is conducted to gather information on how he or she plays and learns (cognitive skills), uses and understands language (communication skills), expresses emotions and interacts with others (social-emotional skills), helps with feeding and dressing (adaptive skills), and uses his/her hands and moves his/her body (fine and gross motor skills).

	ild Name:			ID Number:		_	IFSP Meeting Date:					
5	W. W./W./W.	* * * * P	ART I - INFORMAT		MY CHILD	S DEVELOPM	W. B. B. B. B. B. B. B. B.					
Ev	aluation Status:	United Eligible	ty Continued El	gibility								
			Deve	lopmenta	l Evaluati	non						
		Date of Evaluation (MM/DD/YY)	Name of Evaluation Tool	Chronological Ass	Adjusted Age Toysticobis	Age Level/ Age Range	Qualitative Description					
CC	OUNTIVE			- 1								
cc	MMUNICATION											
	OCIAL/ NOTIONAL											
AI	DAPTIVE											
Ī	Fine Motor											
	Gross Motor											
PHYSICAL	Hearing	Did your child pass a Universal Newtorn Hearing Screening?										
	Vision	Are there an	id's vision been tes y exincems about y valuation/Observat	our child's ve	Yes □No □Yes □No							
				Eligit	ility							
-	16	our child h-eligible			the results of the		al Evaluation process					
	ATLEAST	A 25% DEVELOP										
			dervention services	because s/n	e is experie	iong at least a	25% delay in one or more					
	Your child is elig developmental a	,										
	developmental a	DEVELOPMENT	ROIVAHABRO									
1	ATYPICAL Your child is eig	DEVELOPMENT				trating atypical	development of behavior in one					
1	ATYPICAL Your child is eigor more develop	DEVELOPMENT ibiu for garry ir mental areas	terventian services	ilt in a subsei	quent delay.							

Your child's eligibility is a result of the evaluation process and is based on one of the following categories:

- Has at least a 25% developmental delay, or
- Has atypical development or behavior, or
- Has a diagnosed physical or mental condition with a high probability for developmental delay.



IFSP PART II, Section A:

My Child and Family's Story

ASSESSMENT: NATURAL ROUTINES/ ACTIVITIES & ENVIRONMENTS

The purpose of early intervention services is to support your child's successful participation in everyday home and community activities that are meaningful to you and your family. Therefore, it is important to understand your child's functional abilities within these activities and settings. For each activity, your early intervention team will gather information to understand how your child is interacting and relating to others, how he or she is learning to successfully participate, and what behaviors he or she is using to get wants and needs met. Your insight as to how each activity is going is critical to begin planning appropriate supports and services.



IFSP PART II, Section B:


My Child and Family's Story

ASSESSMENT: OUR FAMILY'S RESOURCES, PRIORITIES & CONCERNS

One of the goals of early intervention is to enable families to provide care for their child and have the resources they need to participate in their own desired family and community activities, which includes being able to describe your child's abilities and challenges and to help her/him to develop.



This section of the IFSP continues the assessment process by identifying your resources, priorities, and concerns related to supporting your child's development. You may share as much or as little information as you choose.



IFSP PART II, Section C: My Child and Family's Story ASSESSMENT SUMMARY: PRESENT LEVELS OF FUNCTIONAL DEVELOPMENT

During the evaluation for eligibility process, the early intervention team looked at your child's development in five domains. During the child and family assessment process, they gathered information about your child's functional abilities in everyday activities and routines as well as your family resources, priorities, and concerns.

Children's functional abilities overlap domains of development so we combine them and summarize all of your child's functional strengths and needs into **three** global outcome areas:


- 1. Developing positive social skills and relationships,
- 2. Acquiring and using knowledge and skills, and
- 3. Using appropriate behaviors to meet needs.

Additionally, together, you and your team will consider and identify how your child's functioning in these three areas compares to other children his/her age. This helps the early intervention team help you support your child's development and participation in daily activities and helps us to understand how children benefit from participation in the Maryland Infants and Toddlers Program.





This section is the summary of all that has been discovered about your child's unique strengths and needs. Sources of this information may include conversations with you and other caregivers, observations of your child in daily routines, eligibility evaluations, child and family assessment activities, and outside reports.



IFSP PART II, Section C:

My Child and Family's Story

ASSESSMENT SUMMARY: PRESENT LEVELS OF FUNCTIONAL DEVELOPMENT

The **Child Outcomes Summary (COS)** process is used in Maryland for measuring the three child outcomes to meet federal accountability reporting requirements for all children receiving services through an Individualized Family Service Plan (IFSP) or a preschool Individualized Education Program (IEP).

and the same of th				10	Numbers				J	IPSP Me	eting Da	ite:	
					CHILD AND								+ +
				ary: P	resent Levi	els of Fi	unction	al Deve	elop	ment	Contin	nued)	
Acquiring & Usin This refers to think such as concepts a about early learning	ing learning I more and	less enti	uig, memory ici and shape	5. 3101/4	and backs.	and init	ig this lust	owiedge	mp	atticipo	ze on ewo	eryday ac	(Nilsen II
Child's skills are the that of a neach	D (Nets sta		Elichian skills tike that of aye		D Child shows accessioned the		Chied strong		00	cold by	the INDV	(2) Control	to lia sel
younger child. Child shows very early skills	younge) chill free imme en	IL Child	child third by	HILL PHIL	commagn expo	icted t	ut continu	1946	hitio	Not age to a fromme	n.ms:	inquich-ri	a child his
but not yet tomouch: sto foundational or	or irresodute	ofounds-	pecied of heat		her staffs are no age expected to	Het 1	ng that mig lescribed life	66.ber		OHIOVER			
size expected skilly in this uses.	help him/for want sovian	work to	incurrent and multipe forms	(m	orea, Child stiff- more skilly like	stance of	f a elightly s hold in they	pulmieri.	ı				
	shifts within		this area.		of ayounger of								
Has the child shown a	ny nyen-difficer	bultiman	related to this o	mo sirai	the list compa	ove I	Yes	□N	0		N/A	_	
Using Appropria	te Behavior	s to Me	et Needs:										-
					and to use app								
	ration Mass												
day activities like o challenges or dela	is in getting.												
day activities like o challenges or dela	is in getting.		opendence.										
day activities like o challenges or dela	is in getting.		ependence.										
day activities like o challenges or dela	is in getting.		lependence										
day activities like o challenges or dela	is in getting.		opendence										
day activities like o challenges or dela	is in getting.		apendence										
day activities like o challenges or dela	is in getting.		apendence.										
day activities like o challenges or dela	is in getting.		lependence										
day activities like o challenges or dela	is in getting.		lependénos										
day activities inte challenges or difference from unitimately foc	is in getting uses on eme	ging inc			E (a)	T ₂	777.00	Mi may	In			Inner	the shad
day activities line of challenges or difference from unitimately for unitimately for a challenge from the ch	is in getting	to another than	□ Crobu's shells blat that of a ye	(suppless	□ (.fishd.)tenory occircosinal use	rat a	3 Lhilâ Neol	st-skelly	Win	Credit fairs	part for	D Chall	We would
Boy extra line of challenges of the Challenges o	Is in getting. Used on earth I must shall find that of a younger child.	to any	□ Child's shell fair that of a ye shall. Child pri owing shill on	ouriged not yet	occaronnel un some age eige skills, but nom	ided t	gerispede obsortinu luse socur l	d-skeller in to foreston-	Min Mic Attri	vould or for age to chorese	part for other other	(for skall) expect of	we would a childhin
and a state of the	Critics state from the control of th	to another than the control of the c	□ Cridar's Shells Bills Units of a ye of hills. Child per ourning shills on procied of feed flavoreur trees	ouriget ext jet ext age examp	occaronnal use tome age eige dolls, but recon- turs of the use no age expected to	ichicat it ichicat it ichicat ic ichicat ic ichicat ic	ge ingoete out continue June social I ng Uset mig Jescribest lik	d station for to function for the artist	Min Mic Attri	vosstá ce Aurige r	part for other other	(for skall) expect of	
and a state of the state of the state of the state of the state of a state of the s	□ Critics on emergence of the control of the contr	th ambinush to form the second to the second	□ Child's Shifts fair that of a ye of nit. Child in v owing shift-in- proted of tea.	ouriger out yet our age many ten lational	occaronnel que tome age expe- elals, but some for skills are no	ictical to other solution of the solution of t	ge ingode ed continue lauw social l ing theit mig	a statio no to handon- ha be as that your man	Min Mic Attri	vould or for age to chorese	part for other other	(for skall) expect of	wer worstid or child bis
and particular line of challenges or his challenges or his challenges of the minimately focusing the challenges of the c	Critics on emeloisment of the control of the contro	th ambreved to the control of the co	CI Childry Shifts that that are yet yet cled in in December 20 of that Thompser uses organized and shifts in build it this area.	ounique not just ive age many irre- lational goor in	occasional use time agreeque skills, but nom tur skills are no age expected is area. Child still reaso skills like of a younger ch	out a liched to location s skyrel in mitter of skown in those c locks.	ge i specte sut continu ture some t ng that mig lescribes lik d'u stiglithy s	a statio no to handon- ha be as that your man	Win his ann ann	vould de fluir ige i d house	part for other other	(for skall) expect of	we would a childhin

The Child Outcomes Summary (COS) Process


The COS is not an assessment. Rather, it provides a way for IFSP teams to summarize the child's level of functioning in the three outcome areas compared to that of same-age peers, using information from a variety of sources, including but not limited to formal evaluation using standardized tools, parent and provider input, observations, and authentic assessment. This summary occurs when all children enter services at the first IFSP, annually as a means of monitoring progress, and at exit from early intervention services.

The COS process must be completed by the IFSP team and collectively, the team needs to understand:

- the content of the three child outcomes;
- · age-expected child development;
- · how the child functions across settings and situations; and
- age expectations within the child and family's culture.

Early intervention personnel can help everyone understand what skills and behaviors are involved with each of the three outcome areas and with what typical development looks like for same-age children. Families and primary caregivers provide the rich information to the rest of the team about the child's functioning across a variety of settings and about your family's cultural expectations for child development.

Again, as with any and all parts of your child and family's participation in early intervention services, your input and involvement throughout the COS process is essential. Together, the team develops a summary statement that describes the child's functioning compared to same-age peers in each outcome area, based on all the information available. At annual and exit IFSPs, the team will together determine what progress has been made in each outcome area and again summarize the child's functioning compared to same-age peers.



IFSP PART III:

My Child and Family Outcomes

CHILD AND FAMILY OUTCOMES

The child and family assessment activities help your early intervention team to understand how your child is participating in daily activities that are important to your family and to identify activities that you may need support to help your child participate more meaningfully. The Infants and Toddlers Program supports the adults that regularly interact with your child. Individual child and family outcomes are the basis for identifying early intervention supports and services. The activities you focus on as outcomes serve as a measure of your child's progress. Together, you will identify initial strategies that you are currently working on to address the outcomes and then will continue identifying strategies with your team throughout your participation in early intervention services.

		ID Number	T.			IFSP M	eeting	Date:		
	PARTIII-M	Y CHILD a		LY OUT	COMES	* * 1			*	
	Child	and Far	nily Qu	itcom	es					
priorities for his/her le	Theip you support your chi arning and development, progress but will not b	The activiti e the only	les you foci activities w	us on as vorked o	outcomes s n with your	erve as team.	a mea	sure o	fyour	chikts
	s Program supports the ad- doing, hearing, watching)?	uits fhat reg	gutarfy inte	eract with	your child	Hew do	The ac	duits in	your	childs
OUTCOME	Taleomes me fu	ntimpl, may	Samble and	du lheo	inted afterni	stay in tr	/IIIS//	nthous	rea	
	hat would we like within our daily activity/roution	167	THE	low will s	VE KYOW WIS	varachi	rved.ti	(67 B)	when	07
What is current	y happening to address the		ategies 7 What are	some g	ntial strateg	es lo be	gin/av	intliniue	with	,
	al and ongoing strategies	s enfourne	What are	ome wil	l be develo					
Additions This IFSP outcome addit Overlogin Voir Child Develogin Voir Child Acquiring Voir Child Nama Ang	al and ongoing strategies duri	related to ing early in	What are	ome wil	l be develo					
Addition This IFSP outcome addi Your Child Covelagin Your Child Acquering Your Child Seng App Firminy Custome	al and ongoing strategies duri resses g Positive Social Relations E Using Knowledge and Sk	related to ing early in ings	What are	ome wil	l be develo	aed joir		th you		
Addition This IFSP outcome addition Your Child Developin Your Child Acquering Your Child Being App Panniy Quizome	al and origoing atrategles duri duri reases g Positive Scoul Relations & Uring Knowledge and St copalite Berawors to Meet NOULESSED Required at age 3	related to ing early in ings	What are	ome wil	l be develo	aed joir	itty wi	th you		

IFSP PART IV:

Our Early Intervention Supports and Services

SUMMARY OF EARLY INTERVENTION SERVICES

Chile	Name			IDI	Number		IFSP Meet	ng Date:	
P . 4		***	V5. 7. 1					0.0.0	
_							ORTS & SERVICES		
			Summa	ary of Ea	arly Inte	erventic	on Services		
131	прога	and services are detern	nined followin	g the develope	ment of func	tional II'SP ou	tcomes. They are designed to	enhance the	capacity of
	fetr						articipation in family and con ntervention services is respon		ides.
		January Sandy St		orring the fam				end in	
_				_					
FILLEGAT PROVIDER	CIGARITATES	Early Intervention Service	Intensity		Fraquency		Service Setting	D	nation
181	COAR		□ Individ.	How often?	# Semicons	# Minutes	☐ Community ☐ Other*	Planne	Planned End Date
2	-		ea caraop	14.11	115	per session	* Frovide justification	Statt Date	Enditiati
q	.9.							111	
Serv	ice Pro	vider Namr				Contacting	ometion		1
0	0	-	1	5					-
Serv	icu Pia	vicier Name	1			Contacting	Demolion		
G	- 3						Ĭ .	T	T
San	on Pro	vider Plame:		_	_	Consection	presting		-
D		1000				-		-	1
174	11.7							1,11	1
hery	100,110	yider Name				Contaction	omitton		
3	1.0				1				
Serv	ice Pin	elder Name				Contacting	ormation		
Disc	ussion	of Early Intervention	service(s) Del	ivery					
mit w	n warly.	introvention service I	not provide	d in a metural	PAN FORETA	m what or th	Sustification for the IESP	team's décis	on treat put
		vot be a revent in the							
SER	VICES F	OR CHILDREN WHO AT	EBLIND/VIS	DALLY IMPAIR	RED OR DEAL	E/HARD OF H	EARING		
Wes	e pare	nts provided informs	tion regards	ng the Maryl	and School	for the Blin	d7 Li Yes	71/0	ASH
Wen	e pare	nts provided informs	tion regardi	ng the Maryl	and Schoo	for the Dea	if? 🗀 Yes	JNo	DINA

Supports and services are determined following the development of functional IFSP outcomes. They are designed to enhance your family's capacity to support your child's learning and development through functional participation in family and community activities. Each agency or person who has a direct role in the provision of early intervention services is responsible for supporting your family to achieve the outcomes in the IFSP.

You have a crucial role in the provision of early intervention services. Your team of professionals will use coaching methods to partner with you to identify intervention strategies that you and your family are able to use within your daily routines and activities.



IFSP PART V, Section A:

My Child's Transition Planning

IDENTIFYING TRANSITIONS

Formal and informal transitions happen throughout a family's involvement in early intervention services. Your early intervention team can help you think about the impact of transitions on your child's development of relationships, engagement, and independence, as well as supports you may need to successfully move through transitions.

TRANSITION BEFORE AGE 3:

Transitions before age three are generally less formal and may include transitioning home after being in the hospital, or to a new child care provider, when a parent starts a new job, or transitioning to other community supports with typical peers if your child and family no longer need early intervention services. You and your team can anticipate your child's reactions to these changes and plan for appropriate responses and support.

TRANSITION AT AGE 3:

Formal transition activities are required as your child is close to turning 3 years old. Starting at age 2, your service coordinator will begin discussing the transition process. You will be part of a transition planning meeting to plan, make decisions, and act on what happens next for your child and family. **This transition planning meeting must occur not less than 90 days** and not more than 9 months before your child's third birthday. At this meeting, it is the responsibility of the IFSP team to develop a transition plan. Developmental and educational information may be shared without parental consent between the local Infants and Toddlers Program and the local school system in order to support the child's progress through a seamless system of services, including transition planning. Information regarding community options and service delivery models for continuing to receive early intervention services or to begin receiving preschool special education services will be provided unless your family does not want to consider either of these choices.

To determine if your child continues to need early intervention services or special education services, your child must be evaluated to establish your child's eligibility for preschool special education and related services. If additional assessments are necessary to determine eligibility, you must provide written permission. After your child has been determined eligible, at an Individualized Education Program (IEP) team meeting, it is your choice whether your child remains in the local Infants and Toddlers Program and continues to receive services through an extended IFSP <u>or</u> transitions to preschool special education and related services through an IEP. Prior to your child's third birthday, he or she may have caught up to same-age peers and met the outcomes on the IFSP.

This is a very exciting time, even though you may be sad to leave your early intervention services and supports. Your service coordinator may help your child access community services and supports with typical peers so that your child maintains his or her newly acquired skills.

TRANSITION AFTER AGE 3:


Transition planning is also required after the age of three in preparation for moving from services on an extended IFSP to preschool special education services through an IEP. **This transition planning meeting is held no later than 90 days prior to the beginning of the school year following the child's fourth birthday.** Families may request services from an IEP any time after an extended IFSP is in place, in which case a Transition Planning Meeting should be scheduled at such time. For additional information, refer to **A Family Guide to Next Steps: When Your Child In Early Intervention Turns Three**, part of Maryland's Birth to K Parent Information Series.



IFSP PART V, Section B: My Child's Transition Planning TRANSITION PLANNING NOTES/FUTURE STEPS

Regardless of when your child transitions (before, at, or after age three), the discussion needs to include planning notes and next steps, including who will do what to support you and your child to the new setting or situation.





Recommended Practices in Transition

The Council for Exceptional Children's **Division of Early Childhood** identifies *Recommended Practices* in eight different topic areas, including transition, at http://ectacenter.org/decrp/topic-transition.asp. *Practice Guides* for families are available in print format for hard copies and in digital formats for reading on mobile devices and linking to videos and other resources. The practice guides:

- · Explain the importance of the practices;
- Illustrate practices with vignettes and videos;
- Describe how to do the practice;
- · Include indicators to know a practice is working; and
- · Provide links to related resources.



IFSP PART VI:


Parent Consent (At or Before Age Three)

FAMILY CHOICE:

CONSENT TO THE CONTINUATION OR REQUEST TERMINATION OF IFSP SERVICES

In Maryland, if your child is receiving services through a current IFSP through a local Infants and Toddlers Program and the local school system has determined that he/she is eligible for preschool special education and related services, you have a choice to continue receiving early intervention services through an extended IFSP or to initiate preschool special education services through an IEP.

This is the section that documents the team's discussion and is the required annual written notice about this choice. It is essential that you understand the content of this consent before making the choice to continue or terminate IFSP services after your child's third birthday.



IFSP PART VII, Section A:

IDEA Consent

AUTHORIZATION(S)

This section is where you provide informed written consent before early intervention services begin, at every IFSP review meeting, and when the content of the IFSP is changed. It is important to read every statement and ask questions if there is anything that may be confusing.

QUESTIONS TO CONSIDER:

- Have I received a copy of the Parental Rights: Maryland Procedural Safeguards Notice from my local Infants and Toddlers Program?
- Have my rights in the early intervention system been explained?
- Do I understand which services will be delivered to my family?
- Do I understand that these services are provided at no cost to me?

	PART VII - AUTHORIZATION(S) Section A - IDEA Consent
	Authorization(s)
r/GUARD	IAN/SURROGATE CONSENT
	I/We have ned the apporturity to porticipate in the development of this individualized Family. Service Flan (IFBP) and have been provided reasonable notice of the IFSP meeting.
	/We have been informed of mylour parental ngits under this program through receipt of the Parental Rights. Maryand Procedural Safeguards Notice and a tarrily handbook about Marylands early information system.
N.	The early interversion services will be provided as described in the IFSP IWe understand that the IFSP will be reviewed at least every six (6) months,
	I/We understand that mylour consent is voluntary and that I/we may revoke consent at any time.
	I/Me understand the records will not be relieised without my/our signed and written consent except under the provisions of the Family Education Rights and Privacy Act (FERPA). This law slickly intervention records to participating agencies in the early intervention explann.
	I/We understand that the public agency will submit information through a statewide (skilabase. This database will be used by the Maryland State Department of Education (MSCE) and other State agencies, as appropriate, to enable funding of programs.
٠	I/We have been informed of the deforminablen(s) of the IFSP fearm in mylour native language or after made of communication.
	This plan reflects the outcomes that are important to my/our chied and family.
	I/We understand the plan and parental rights and give permission to implement this IFSP.
ment(s)/Ga	uardian/Surrogate Signature Bate



IFSP PART VII, Section B:

Medical Assistance (MA) Consent **AUTHORIZATION(S)**

ABOUT MEDICAID (MEDICAL ASSISTANCE)

- Services through local Infants and Toddlers Programs in Maryland are provided at no cost to families.
- If your child is eligible for Medicaid (Medical Assistance) and you provide written consent, the local Infants and Toddlers Program may bill Medicaid for specific services for your child.
- If you provide written consent annually for billing purposes, your local Infants and Toddlers Program will ask you for your Medical Assistance number.
- Your consent allowing the Infants and Toddlers Program
 to bill Medicaid will <u>not</u> prevent your child or any other
 Medicaid-eligible individual in your family from receiving
 the medical care they are receiving now or will receive in
 the future.



Individualized Family Service Plan PRIOR WRITTEN NOTICE

Parents are essential team members in early intervention and have the right to be fully informed in order to make choices and decisions about the supports and services you and your child receive. **Prior written notice is the legal requirement and provision to support your informed involvement in early intervention services.** The local Infants and Toddlers Program must provide prior written notice to families whenever the IFSP team is proposing, refusing, about to start, or about to change early intervention services. This page of the IFSP provides the written notice to begin, continue, modify, or end IFSP services, based on the IFSP team discussion.





Early Childhood Outcomes and School Readiness

An important outcome of early intervention services is to narrow the gap in development that exists between infants, toddlers, and preschoolers with special needs and their same age peers. The IDEA requires that all states measure the effectiveness of early intervention and preschool special education services by reporting on three early childhood outcomes: children have positive social-emotional skills and relationships, children acquire and use knowledge and skills to successfully participate in daily activities, and children use appropriate behaviors to meet their needs, leading to increased independence.

We know that if children make developmental progress in these three child outcomes, they will be ready for school and ready to take the next step in all of their environments. The three broad outcomes are comprehensive, functional, and look at development as an integrated process.

THE 3 EARLY CHILDHOOD OUTCOMES FOR SCHOOL READINESS

Early Childhood Early Childhood Early Childhood Outcome 1 Outcome 2 Outcome 3 Children have Children acquire **Children use** and use knowledge positive social appropriate behavior and skills relationships to meet their needs This involves skills such as: This involves skills such as: This involves skills such as: • Thinking, reasoning, Relating with adults • Taking care of basic remembering Relating with other needs children Problem-solving Getting from place to Using symbols and place and using tools For older children. language Contributing to own following group Understanding health and safety rules physical and social worlds

The ultimate goal for all children is to be full and active participants in their homes, schools, and communities now and in the future. Preschool services build on natural learning occurring during the early years of life. The supports and services provided can help you to help your child make powerful connections by taking advantage of opportunities presented through daily routines and activities both at home as well as within an early childhood program.



Family Resources

Your early intervention service providers will work with you and your child on outcomes to enhance your child's development. As a partner in the Infants and Toddlers Program, it is very important to be an active participant in every visit. Your early intervention service provider will demonstrate new strategies and techniques when they are working with your child. Make sure you understand what they are doing so that you can practice the skills and incorporate them into everyday routines and activities. The majority of your child's growth will occur while you are working with your child between sessions. Be sure to share your child's progress with your service coordinator and service providers so that you can plan together any changes in strategies that need to occur. **Good luck on your early intervention journey!**

10 Tips

FROM "VETERAN" PARENTS

- Your child will grow and develop in ways that will amaze you.
- **2. Involve** your whole family in your IFSP.
- Your service coordinator is a listener, resource, and support to your family.
- Trust the coaching model. You work together to identify meaningful strategies.
- There are times when it is important to just be a family.
- **6. Connect** with other parents.
- Celebrate your child's strengths, talents, and interests.
- Remember to take care of yourself as well as taking care of your child and family.
- Leaving your local Infants and Toddlers Program is not as scary as it seems.
- **10. You are the expert** about your child.

Parent IFSP CHECKLIST

- ☐ I **understand** why my child is eligible for the Infants and Toddlers early intervention program.
- ☐ I **invited** family members, friends, and/or child care providers to my IFSP team meeting.
- My first IFSP was completed within 45 days after my referral.
- ☐ My first services **began** within 30 days after my IFSP was completed.
- ☐ I **shared** information about my family and child, and stated my hopes and dreams.
- ☐ My IFSP team **considered** my recommendations. I was an equal and active member of the IFSP team.
- ☐ My IFSP **recognizes** my child's unique strengths and developmental needs.
- My IFSP **identifies** opportunities where learning can occur within my family's daily routines.
- My IFSP **describes** ways that services can be provided in my child's daily routines, activities, and places.
- My IFSP **supports** my family in accessing community resources and supports.
- ☐ My IFSP **identifies** my service coordinator and other service providers.
- ☐ I was comfortable **asking** questions during my IFSP meeting and during early intervention services.
- ☐ I **received** a copy of my child's IFSP.
- I have **provided** written permission for services to begin.
- My early intervention appointments have been **scheduled** at a mutually agreed upon time and place.
- My first IFSP review will be in 6 months, but I may ask for a review at any time.

More Resources for Families

For additional information, contact your:

Local Infants and Toddlers Programs

Allegany County	301-759-2415
Anne Arundel County	410-222-6911
Baltimore City	410-396-1666
Baltimore County	410-809-2169
Calvert County	410-414-7034
Caroline County	410-479-3246

Carroll County 410-876-4437, ext. 2277

Cecil County 410-996-5444 Charles County 301-609-6808

Dorchester County 410-221-1111, ext. 1024

 Frederick County
 301-600-1612

 Garrett County
 301-533-0240

 Harford County
 410-638-3823

 Howard County
 410-313-7017

 Kent County
 410-778-7164

 Montgomery County
 240-777-3997

 Prince George's County
 301-925-6627

 Queen Anne's County
 443-758-0720, ext. 4458

 Somerset County
 410-651-1616, ext. 239

 St. Mary's County
 301-475-5511, ext. 32223

Talbot County 410-820-0319
Washington County 301-766-8217
Wicomico County 410-677-5250
Worcester County 410-632-5033
Maryland School for the Blind 410-444-5000
Maryland School for the Deaf 410-480-4545

Online Resources from the Division of Early Intervention and Special Education Services

Maryland Learning Links offers information and resources related to Early Intervention and Special Education in Maryland. Whether you are a parent, teacher or provider, you are sure to benefit from the site's comprehensive and user-friendly blend of knowledge and real-world practice, all of it built on the belief that every child can learn and achieve both inside and outside the classroom. Maryland Learning Links was developed and produced by the Maryland State Department of Education, Division of Early Intervention and Special Education Services, in collaboration with the Johns Hopkins University, Center for Technology in Education (https://marylandlearninglinks.org/birthto-kindergarten/).

Maryland Public Schools. The Maryland State Department of Education, *Division of Early Intervention and Special Education Services* provides leadership, support, and accountability for results to local school systems, public agencies, and stakeholders through a seamless system of coordinated services to children and students with disabilities, birth through 21, and their families (http://marylandpublicschools.org/programs/Pages/Special-Education/index.aspx).

A Spanish translation of this guide is available online at <u>Maryland Public Schools</u> (http://marylandpublicschools.org/programs/Pages/Special-Education/info.aspx).

Additional Information

Maryland State Department of Education
Division of Early Intervention and Special Education Services
200 West Baltimore Street, Baltimore, Maryland 21201
410-767-7770 phone | 410-333-8165 fax | 1-800-535-0182 toll free

© 2011-2018 Maryland State Department of Education

This publication was developed by the Maryland State Department of Education, Division of Early Intervention and Special Education Services with funds from the U.S. Department of Education, Grant #H393A090124A, Special Education-Grants for Infants and Families "Recovery Funds" under PL 105-17/111-5 Individuals with Disabilities Education Act/American Recovery and Reinvestment Act. The Maryland State Department of Education, Division of Early Intervention and Special Education Services is lead agency for the Maryland Infants and Toddlers Program, the statewide program of services and supports coordinated by State and local agencies and organizations. Users who copy or share the information contained in this publication must credit the Maryland State Department of Education, Division of Early Intervention and Special Education Services, Marcella E. Franczkowski, Assistant State Superintendent.

Karen B. Salmon, Ph.D.

State Superintendent of Schools

Justin M. Hartings, Ph.D.

President

Maryland State Board of Education

Larry Hogan

Governor

Marcella E. Franczkowski, M.S.

Assistant State Superintendent

Division of Early Intervention and Special Education Services



